Artcoustic

SL EVOLVE 6-3

The SL Evolve Series is Artcoustic's most versatile range of products. Its slimline profile, combined with a powerful and articulated performance, makes it the ideal choice for high-end cinema, Hi-Fi and, multi-room audio installations.

Operating Range: 65 Hz (-3 dB) to 40 kHz

Sensitivity: 98 dB

Maximum Power Handling: 180 Watt

Impedance: 5 ohms nominal Average Peak SPL: 120 dB

Weight: 5.2 kg

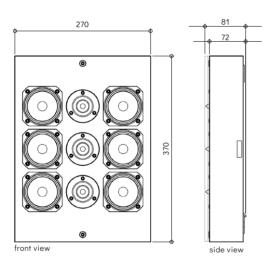
Dimensions: H: 370 W: 270 D: 72 mm Cabinet: Black, White, RAL, NCS

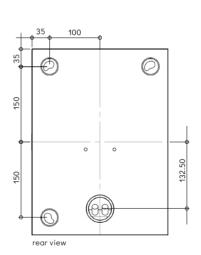
Screen: Black, White, RAL, NCS, Artcoustic Art Gallery



SCHEMATICS

dimensions are in mm

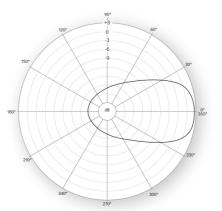




POLAR RESPONSE

horizontal polar response 2m

vertical polar response 2m



3D polar response 2m

